



# ZT-2060-IOP

ZigBee I/O Pair-connection Module with the 4-channel Isolated Digital Input and 4-channel Relay Output

# Introduction .

The ZT-2060-IOP module is a ZigBee coordinator that provides both 4-channel digital input and 4-channel digital output. An embedded I/O channel binding function means that there is no need to use an external controller.

The status of each channel is bound to a remote channel of the ZT-2060. The ZT-2060-IOP continually updates the status of the DO channel of the remote ZT-2060 based on its own DI channels. It also reads the status of the DI channel of the remote ZT-2060 to synchronize its own DO channels.

The ZT-2060-IOP also provides external DIP switches for easy Configuration, which can be used to synchronize the digital signals in any difficult wiring environment.

# System Specifications .

= System Speem	
Communication Interface	
Wireless Standards	ZigBee 2007 Pro
Transmission Power	11 dBm (FCC Certificated) (Max 19 dBm)
Antenna	2.4 GHz - 5 dBi Omni-directional Antenna
Transmission Range (LoS)	700 m (Typical)
Certification	CE/FCC, FCC ID
Max. Slaves in a ZigBee Network	255
LED Indicators	
Power	1 LED, Red
ZigBee Communication	1 LED, Green
Digital Input and Output	4 Green LEDs for Digital Input
	4 Red LEDs for Relay Output
Isolation	
Intra-module Isolated,	2500 VDC
Field-to-Logic	
EMS Protection	
ESD (IEC 61000-4-2)	±4 kV Contact for Power Line,
	Communication Line and each Channel, ±8 kV Air for Random Point
EFT (IEC 61000-4-4)	±4 kV for Power
Power	T I KV 101 T OWCI
Input Voltage Range	+10 VDC ~ +30 VDC
Power Consumption	1.4 W Max.
Mechanical	21.11.10.1
Flammability	Fire Retardant Materials (UL 94V-0 Level)
Dimensions (L × W × H)	94 mm x 33 mm x 110 mm
Installation	DIN-Rail
Environment	
Operating Temperature	-25 ∼ +75°C
Storage Temperature	-30 ∼ +80°C
Relative Humidity	10 ~ 90% RH, Non-condensing

### ■ Features

- ISM 2.4 GHz Operating Frequency
- Fully Compliant with 2.4G IEEE 802.15.4 / ZigBee Specifications
- Wireless Transmission Range up to 700 m (Default)
- Adjustable RF Transmission Output Power
- Automatic 4 Channels Pair-connection of the Digital Input and Relay Output
- DO Safe Value setting for Wireless Disconnection Monitoring
- Configurable I/O Pairing Number
- Surge and ESD Protection
- Supports AES-128 Encryption for the Wireless Communication
- DIN-Rail Mountable



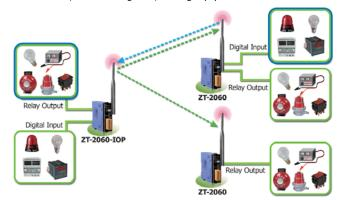






# Applications.

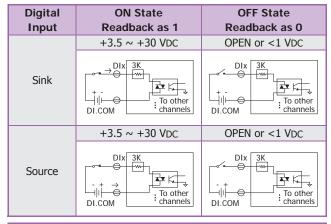
Building Automation, Factory Automation, Machine Automation, Remote Maintenance, Remote Diagnosis, Testing Equipment.

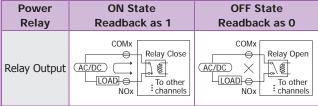


### I/O Specifications \_

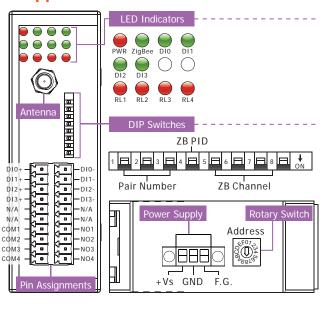
Digital I	Digital Input		
Input Channels		4	
Input Types		Isolated, Wet Contact (Sink/Source)	
1 2 11 11		+3.5 Vpc ~ +30 Vpc	
Input Level	Off Voltage Leve	+1 VDC Max.	
2010.			
Input Impedance		3 kΩ, 0.33 W	
Relay Output			
Output Channels		4	
Output Types		Power Relay, Form A	
Contact Rating		5 A @ (250 VAC/30 VDC)	
Max. Contact Voltage		270 VAC/125 VDC	
Operate Time		10 ms Max. at Rated Voltage	
Release Time		5 ms Max. at Rated Voltage	
Electrical Endurance		Resistive Load: 100,000 ops. min.	
Mechanical Endurance		(10 ops/minute) At No Load: 20,000,000 ops. min. (300 ops/minute)	
Dielectric	Between Contacts	750 VAC for 1 minute	
Strength	Between Coil to Contacts	3,000 VAC for 1 minute	
Insulation Resistance		5,080 V (1.2/50 μs)	
Surge Strength		5 ms Max. at Rated Voltage	
ESD Protection		±kV contact for each channel	

## ■ Wiring \_

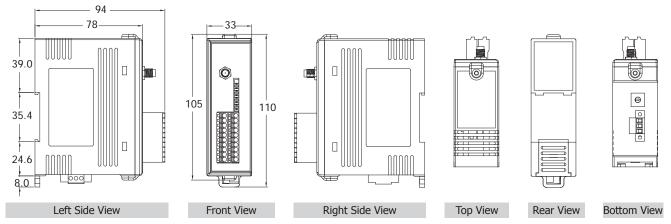




# **■** Appearance \_\_\_\_



# **■** Dimensions (Units: mm) .



# Ordering Information \_\_\_\_\_

ZT-2060-IOP CR	ZigBee I/O Pair-connection Module with the 4-channel Isolated Digital Input and 4-channel Relay Output (Host, ZigBee Coordinator) (RoHS)
ZT-2042 CR	ZigBee 4-ch PhotoMOS Relay Output and 4-ch Open Collector Output Module (Slave, ZigBee Router) (RoHS)
ZT-2043 CR	ZigBee 14-ch Isolated Digital Output Module (Slave, ZigBee Router) (RoHS)
ZT-2055 CR	ZigBee 8-channel Isolated Digital Input and 8-channel Isolated Digital Output Module (Slave, ZigBee Router) (RoHS)
ZT-2060 CR	ZigBee 6-ch Isolated Digital Input and 4-ch Relay Output Module (Slave, ZigBee Router) (RoHS)

Important Note: ZigBee Pair-connection module is a ZigBee host to coordinate the ZigBee I/O module. Please order at least one ZT-2000 digital series module to work for ZigBee I/O pairing.

#### Accessories \_\_\_\_\_

ZT-USBC CR	USB to ZigBee Converter (ZigBee Full-function) (RoHS)
ZT-2570 CR	Ethernet/RS-485/RS-232 to ZigBee Converter (Host, ZigBee Coordinator) (RoHS)
ZT-2550 CR	RS-485/RS-232 to ZigBee Converter (Host)
ZT-2510 CR	ZigBee Repeater (Slave, ZigBee Router) (RoHS)
ZT-2510 CR	ZigBee Repeater (Slave, ZigBee Router) (RoHS)

**Important Note**: The default pairing setting of ZT-2060-IOP is paired with the ZT-2060. If there is any pairing requirement with other ZigBee I/O modules, a ZigBee converter is required for doing the software configuration.