



■ Introduction _

The ZT-2042 offers 4 PhotoMOS relay output channels and 4 sink-type digital output channels with short circuit protection. Each channel features photo couple isolation. There are options for configuring power-on and safe digital output values. The ZT-2042 has 8 LED indicators to display the DO channel status. 4 kV ESD protection and 3000 VDC intra-module isolation are the standard. Users can easily configure the module address, protocol, checksum, ZB-PID and ZB-channel settings using a combination of rotary and DIP switches.

System Specifications ____

Communication Interface		
Wireless Standards	ZigBee 2007 Pro	
Transmission Power	11 dBm (FCC Certificated) (Max 19 dBm)	
Antenna	2.4 GHz - 5 dBi Omni-directional Antenna	
Transmission Range (LoS)	700 m (Typical)	
Certification	CE/FCC, FCC ID	
Max. Slaves in a ZigBee Network	255	
Protocols	Supports DCON and Modbus RTU Protocols	
Dual Watchdog	Yes, Module (1.6 Seconds), Communication (Programmable)	
LED Indicators		
Power	1 LED, Red	
ZigBee Communication	1 LED, Green	
Digital Output	8 LEDs, Red	
Isolation		
Intra-module Isolated, Field-to-Logic	3000 VDC	
EMS Protection		
ESD (IEC 61000-4-2)	±4 kV Contact for Power Line, Communication Line and each Channel, ±8 kV Air for Random Point	
EFT (IEC 61000-4-4)	±4 kV for Power	
Surge (IEC 61000-4-5)	±3 kV for Power	
Power		
Input Voltage Range	+10 VDC ~ +30 VDC	
Power Consumption	1.32 W Max.	
Mechanical		
Flammability	Fire Retardant Materials (UL 94V-0 Level)	
Dimensions (L × W × H)	87 mm × 33 mm × 110 mm	
Installation	DIN-Rail	
Environment		
Operating Temperature	-25 ~ +75°C	
Storage Temperature	-30 ∼ +80°C	
Relative Humidity	10 ~ 90% RH, Non-condensing	

Features

- ISM 2.4 GHz Operating Frequency
- Fully Compliant with 2.4G/ ZigBee Specifications
- Wireless Transmission Range up to 700 m (Default)
- Adjustable RF Transmission Output Power
- External DIP and Rotary Switches for easy Configuration
- GUI Configuration Software (Windows Version)
- Supports AES-128 Encryption for the Wireless Communication (Passive)
- Supports ZigBee Repeater Function
- 4 PhotoMOS Relay Output Channels and 4 Open Collector Digital Output Channels
- Short Circuit Protection
- Surge and ESD Protection
- Configurable Power-on Value and Safe Value Settings
- DIN-Rail Mounting



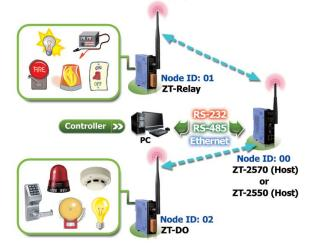






Applications _

Building Automation, Factory Automation, Machine Automation, Remote Maintenance, Remote Diagnosis, Testing Equipment.



■ I/O Specifications _

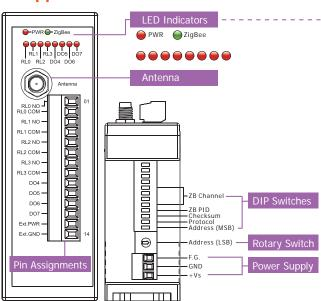
Relay Output		
Output Channels	4	
Output Types	PhotoMOS Relay, Form A	
Load Voltage	60 VDC/VAC	
	60 V/1.0 A (Operating Temperature: -25 ~ +40°C)	
Max. Load Current	60 V/0.8 A (Operating Temperature: +40 ~ +60°C)	
	60 V/0.7 A (Operating Temperature: +60 ~ +75°C)	
Power-on Time	5.0 ms	
Power-off Time	0.5 ms	
Power-on Value	Yes	
Safe Value	Yes	
Digital Output		
Output Channels	4 (Sink)	
Output Types	Isolated Open Collector	
Max. Load Current	700 mA/channel	
Load Voltage	+5 VDC ~ +50 VDC	
Power-off Time	0.5 ms	
External Power Reversed Protection and Short Circuit Protection	Yes	
Current Limited Protection	1.1 A	
Power-on Value	Yes	
Safe Value	Yes	

■ Wiring _____

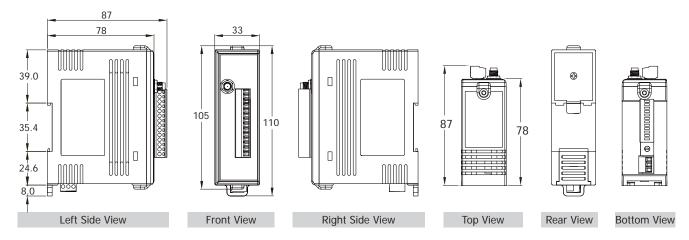
Relay Output	ON State LED ON Readback as 1	OFF State LED OFF Readback as 0
F A	Relay ON	Relay OFF
From A Relay Contact	ACDS	ACDC X D NOX COMX

Digital Output	ON State LED ON Readback as 1	OFF State LED OFF Readback as 0
	Relay ON	Relay OFF
Drive Relay	DO.PWR DOX DO.GND	DO.PWR DOX DO.GND
	Relay ON	Relay OFF
Resistance Load	DO.PWR DOX DO.GND	DO.PWR DOX DO.GND

■ Appearance _____



■ Dimensions (Units: mm) _____



Ordering Information _

ZT-2042 CR Wireless 4-channel PhotoMOS Relay Output and 4-channel Open Collector Output Module (ZigBee Router) (RoHS)

Important Note: ZigBee Data Acquisition modules need a ZigBee host converter to coordinate the data transmission route. Please remember to order a ZT-2550, ZT-2570, and ZT-USBC ZigBee host converter when you purchase ZigBee Data Acquisition products.

Accessories ______

MDR-20-24	24 VDC/1.0 A, 24 W Power Supply with DIN-Rail Mounting
ZT-2510 CR	ZigBee Repeater (RoHS)
ZT-2550 CR	RS-485/RS-232 to ZigBee Converter (Host)
ZT-2570 CR	Ethernet/RS-485/RS-232 to ZigBee Converter (Host) (RoHS)
External Antenna	2.4 GHz External Antenna, RP SMA Male (Plug)
Extension Cable	3S00x-1, RG58A/U × Meter Long RP-SMA (male) to RP-SMA (female)