



66-channel GPS Receiver with 1-channel Digital Output and 1-channel PPS Output plus Active External GPS Antenna

Features

- 66-channel GPS Receiver
- RS-485 Interface supports either the DCON or the Modbus RTU Protocol
- RS-232 supports the NMEA 0183 v3.01 Format, as well as either the DCON or Modbus RTU Protocol
- 1-channel Digital Output, 1-channel PPS Output (1 pulse/s), RS-485, and RS-232 Interfaces
- PPS: 100 ms pulse/s output for precise timekeeping and time measurement
- Fully compatible with SBAS (WAAS, EGNOS, MSAS)









Introduction __

The GPS-721-MRTU module provides high sensitivity and low power consumption with an ultra small form factor. The GPS module is powered by a MediaTek solution and provides superior sensitivity and performance, even in an urban environment, or an environment that features dense foliage.

Applications -

- Satellite Time Correction
- Personal Positioning and Navigation
- · Automotive Navigation
- Marine Navigation

I/O Specifications _

| Digital Output | | |
|----------------|---|--|
| Channels | 1 (Sink) Non-isolated Open Collector 100 mA | |
| Туре | | |
| Current | | |
| Load Voltage | +5 VDC ~ +30 VDC | |

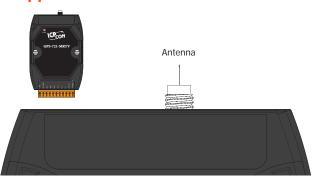
System Specifications _____

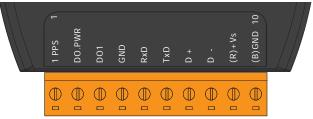
| Model | | GPS-721-MRTU | | |
|---------------------------------|------------|---|--|--|
| GPS Receiver | | | | |
| Chip | | Media Tek Solution | | |
| Frequency | | L1 1575.42 MHz, C/A Code | | |
| Channels | | 66 | | |
| Danishan Annuara | Autonomous | (2D RMS) | | |
| Position Accuracy | SBAS | 2.5 m (depends on the accuracy of the correction data) | | |
| Max. Altitude | | <18,000 m | | |
| Max. Velocity | | <515 m/s | | |
| Acquisition Time | | Cold Start (Open Sky) = 33 s (Typical) | | |
| Sensitivity | Tracking | Up to -158 dBm | | |
| Sensitivity | Cold start | Up to -142 dBm | | |
| Protocol Support | | NMEA 0183 version 3.01 | | |
| GPS Output | | | | |
| PPS | | 1 pulse per second output (Default 100 ms pulse/sec) | | |
| RS-232 Interface | | GPS Data Output | | |
| LED Indicators | | | | |
| Power/Communication | | 1 | | |
| GPS | | 3 | | |
| Power | | | | |
| Protection | | Power Reverse Polarity Protection | | |
| Frame Ground for ESD Protection | | Yes | | |
| Required Supply Voltage | | +10 V _{DC} ~ +30 V _{DC} (Non-regulated) | | |
| Power Consumption | | 0.8 W | | |
| Mechanical | | | | |
| Dimensions (L x W x H) | | 117 mm x 72 mm x 35 mm | | |
| Environment | | | | |
| Operating Temperature | | -25 to +75°C | | |
| Storage Temperature | | -40 to +85°C | | |
| Humidity | | 5 to 95% RH, Non-condensing | | |

■ Wiring .

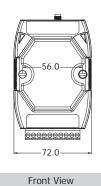
| | Output Type | ON State LED ON Readback as 1 | OFF State LED OFF Readback as 0 |
|--|--------------------|----------------------------------|------------------------------------|
| | | Relay ON | Relay OFF |
| | Drive Relay | DO.PWR DOx DO.GND | DO.PWR DOX DO.GND |
| | | | |
| | Resistance Load | DO.PWR DOX DO.GND | DO.PWR DOX DO.GND |

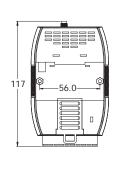
■ Appearance _____



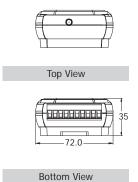


■ Dimensions (Units: mm)

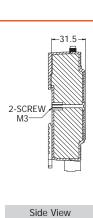




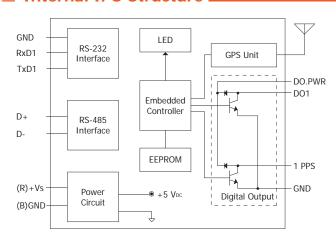
Rear View







■ Internal I/O Structure _



Ordering Information .

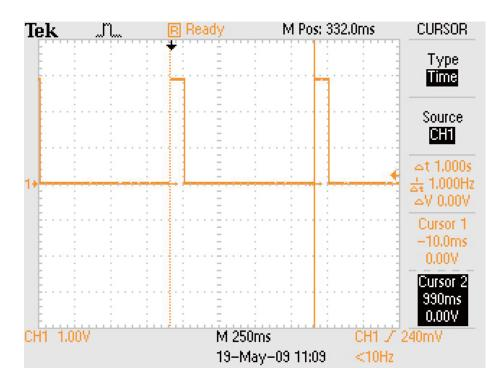
GPS Receiver with 1-channel Digital Output and 1-channel PPS Output (RoHS)

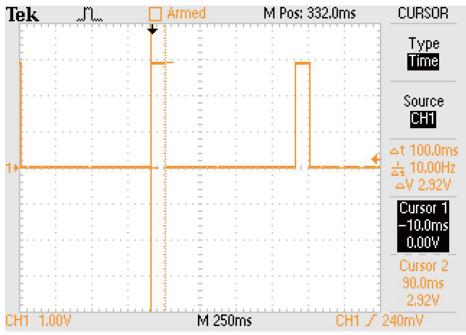
Accessories -

ANT-115-03 CR 4PI81K0000001 5 m Active External GPS Antenna (SMA Plug) (RoHS)



1 Pulse Per Second (PPS - Pulse Duration is 100 ms)





The Global Positioning System (GPS) can also be used as a time reference for radio clocks, but requires an accurate 1PPS output to be reliably used for time signals

A pulse per second (PPS) is an electrical signal that very precisely indicates the start of a second. PPS signals are output by various types of precision clock, including some models of GPS receivers. Depending on the source, properly operating PPS signals have an accuracy ranging from a few nanoseconds to a few milliseconds.

PPS signals are used for precise timekeeping and time measurement. One increasingly common use is in computer timekeeping, including the NTP protocol. Since GPS is considered a stratum-0 source, a common use for the PPS signal is to connect it to a PC using a low-latency, low-jitter wire connection and allow a program to synchronize with it: this makes the PC a stratum-1 time source. Note that because the PPS signal does not specify the time, but merely the start of a second, one must combine the PPS function with another time source that provides the full date and time in order to ascertain the time accurately and precisely.